FEMA National Watch Center

Daily Operations Briefing

Tuesday, March 16, 2021 8:30 a.m. ET



National Current Ops / Monitoring

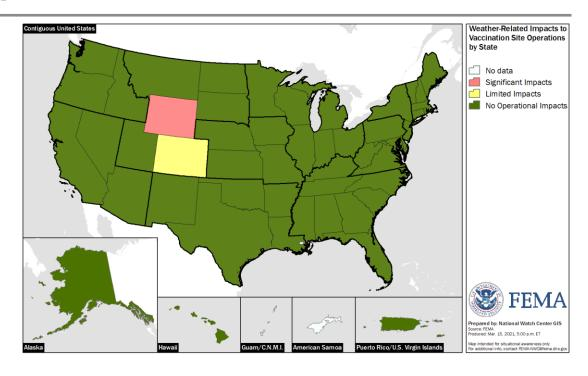
New Significant Incidents / Ongoing Ops: COVID-19	 Hazard Monitoring: Critical fire weather – Southwest and Southern Plains Severe thunderstorms possible – Southern/Central Plains Freezing rain possible – Middle Mississippi Valley; Great Lakes to Central Appalachians and Mid-Atlantic Heavy rain and flash flooding possible – Lower Mississippi Valley to Southeast
Disaster Declaration Activity: ■ None	Event Monitoring: None



COVID-19 Weather-Related Impacts to Vaccination Sites

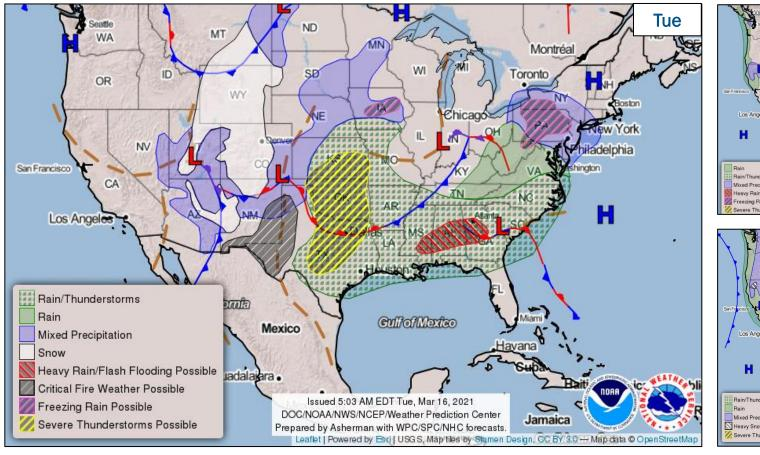
<u>Situation:</u> A major snowstorm over the weekend forced highway closures in CO and WY. Most of I-70 and I-25 were closed in CO but were expected to re-open by last night or today, and most of I-80 and I-25 were closed in WY and were expected to re-open by last night.

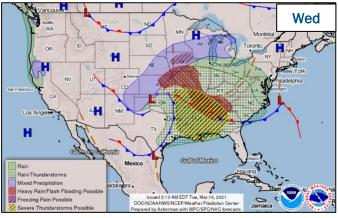
- CO & WY: Inbound deliveries of Moderna and Pfizer delayed until at least today
- CO: Rescheduled appointments to the 19th and 22nd
- WY:
 - At least 37.5% (possibly as high as 46%) of the state's population cancelled and rescheduled vaccination appointments
 - Most of the cancellations were in 8 counties: Laramie, Albany,
 Carbon, Goshen, Platte, Niobrara, Converse, and Natrona

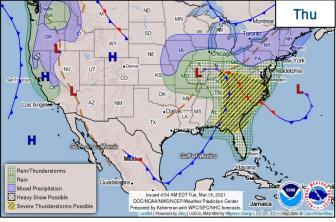




National Weather Forecast

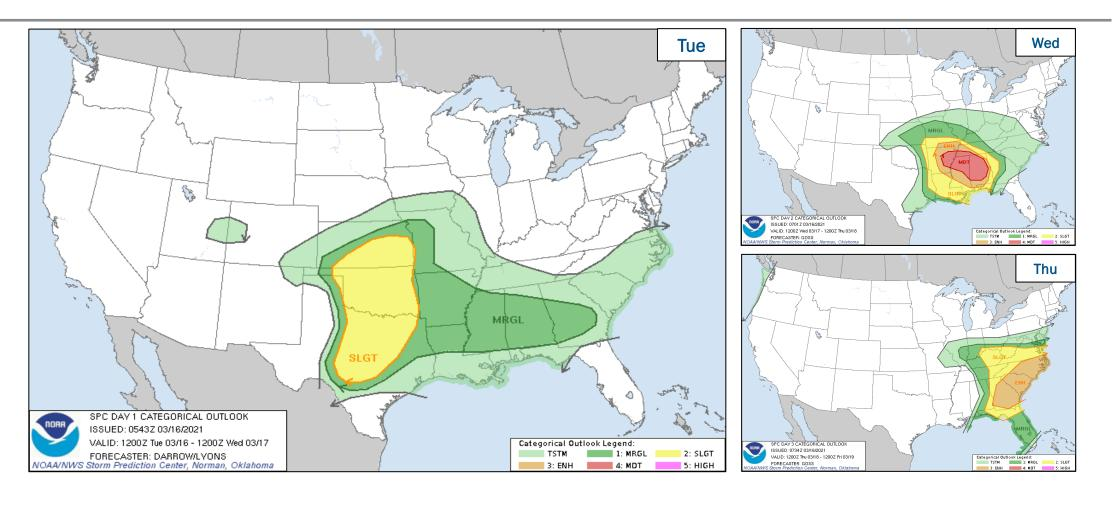






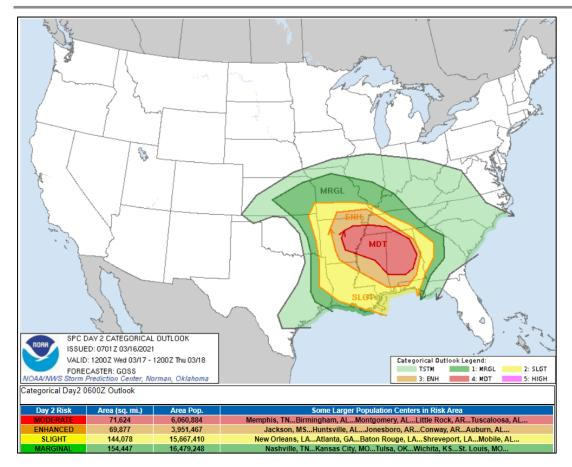


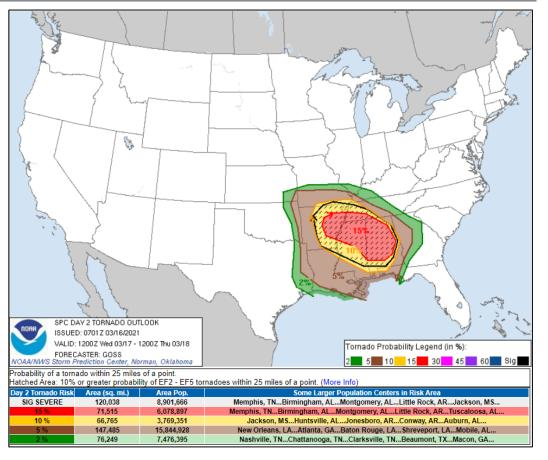
Severe Weather Outlook





Severe Weather Outlook Day 2



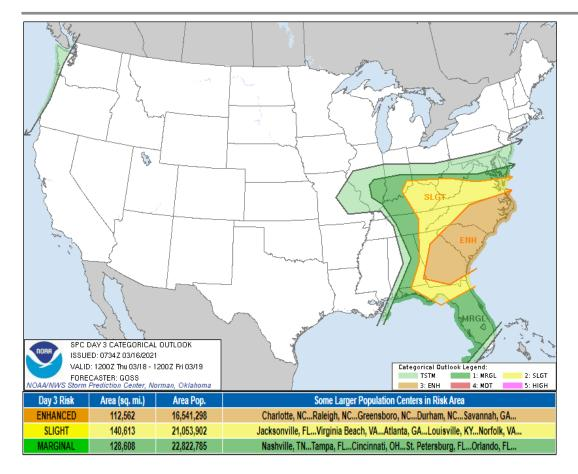


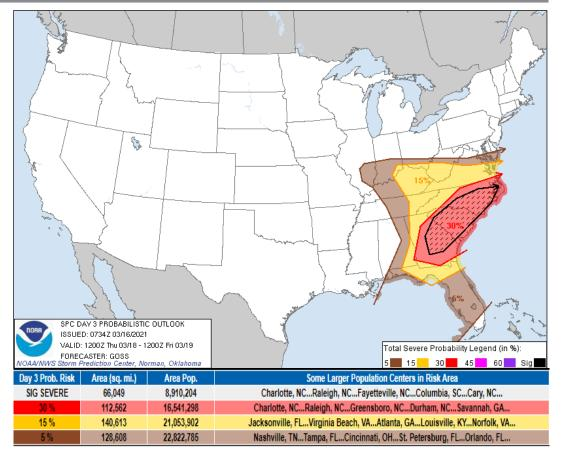
Categorical Outlook



Probabilistic Outlook

Severe Weather Outlook Day 3



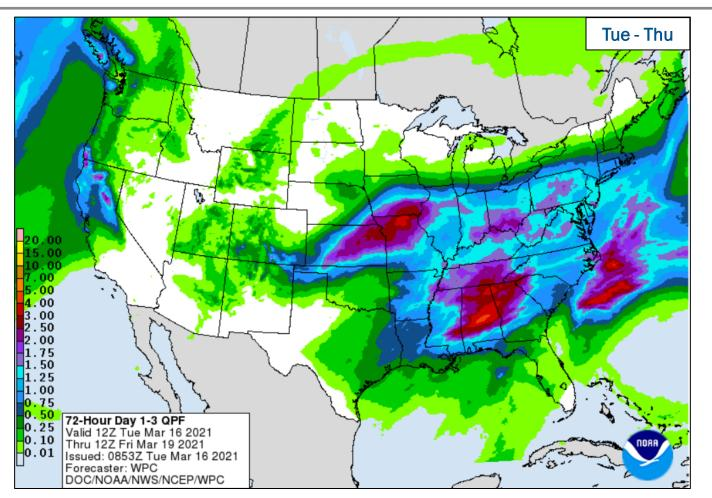


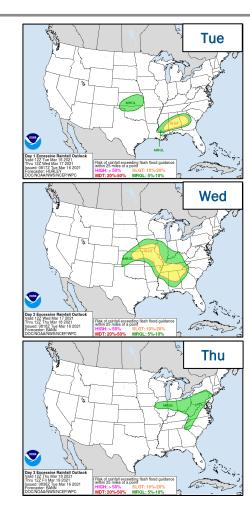
Categorical Outlook



Probabilistic Outlook

Precipitation & Excessive Rainfall






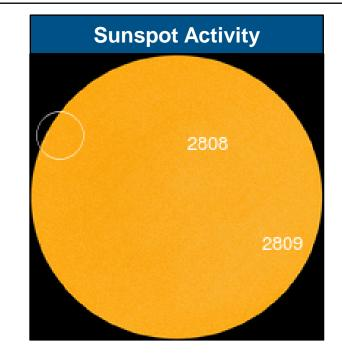


Space Weather Outlook

	Space Weather Activity	Geomagnetic Storms	Solar Radiation	Radio Blackouts
Past 24 Hours	Minor	None	None	None
Next 24 Hours	None	None	None	None

For further information on NOAA Space Weather Scales refer to: http://www.swpc.noaa.gov/noaa-scales-explanation
For further information on Sunspot Activity refer to: https://www.swpc.noaa.gov/phenomena/sunspotssolar-cycle







Joint Preliminary Damage Assessments

Region	State /	Event	IA	Number of Counties		Chart Frad
	Location		PA	Requested	Complete	Start – End
II NII		Nor'easter/Winter Storm	IA	N/A	N/A	N/A
II	NJ	Jan 31 – Feb 2	PA	6	0	3/15-TBD
	MS	Severe Winter Weather		N/A	N/A	N/A
	IVIO	Feb 11-19	PA	33 & 1 Tribe	0	3/9-TBD
	KY	Winter Storm	IA	N/A	N/A	N/A
IV		Feb 8-19	PA	44	0	3/8-TBD
IV	Νĭ	Severe Flooding	IA	9	4	3/6-TBD
		Feb 26 and continuing	PA	N/A	N/A	N/A
	TNI	Winter Storm	IA	N/A	N/A	N/A
	TN	Feb 10-19	PA	20 (+4)	0	3/8-TBD
	OR	Severe Winter Storm	IA	N/A	N/A	N/A
X		Feb 11-22	PA	6	0	3/22-TBD



Declaration Requests in Process - 5

State / Tribe / Territory - Incident Description	Туре	IA	PA	НМ	Requested
Poarch Band of Creek Indians - COVID-19 Pandemic (Appeal)	DR	X	Χ		5/15/20
VA – 59 th Presidential Inauguration (Appeal)	EM		Х		2/9
AL – Tornado	DR	Χ		Х	2/11
MD – 59 th Presidential Inauguration (Appeal)	EM		Х		2/12
WA – Severe Winter Storms, Straight-Line Winds, Flooding, Landslides, & Mudslides	DR		Х	Х	3/10



FEMA Common Operating Picture

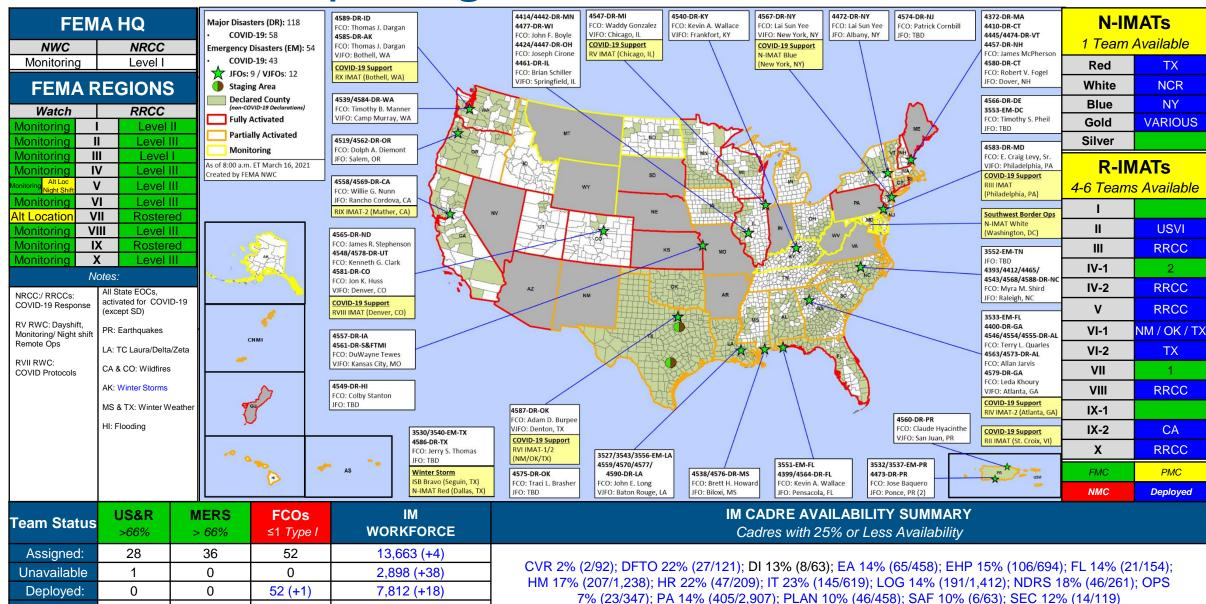
22% / 2,953 (-52)

Available:

27

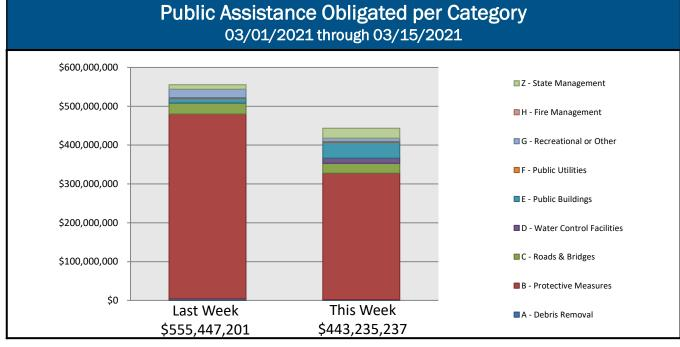
36

0(-1)



Public Assistance Grant Program

	PA Project Worksheets Obligated in past week, as of 03/15/2021 at 1500 ET									
	Emergei	ncy Work	rk Permanent Work							
PA Category	A - Debris Removal	B - Protective Measures	C - Roads & Bridges	I I I I I I I I I I I I I I I I I I I			H - Fire Management	Z - State Management	Total	
Number Of PWs Obligated	31	217	89	10	82	19	30	0	68	546
Federal Share Obligated	\$2,188,274	\$325,600,142	\$25,428,976	\$13,162,748	\$40,854,602	\$2,303,056	\$8,319,522	\$0	\$25,377,918.68	\$443,235,237.02



COVID-19 Obligated as of 03/15/21

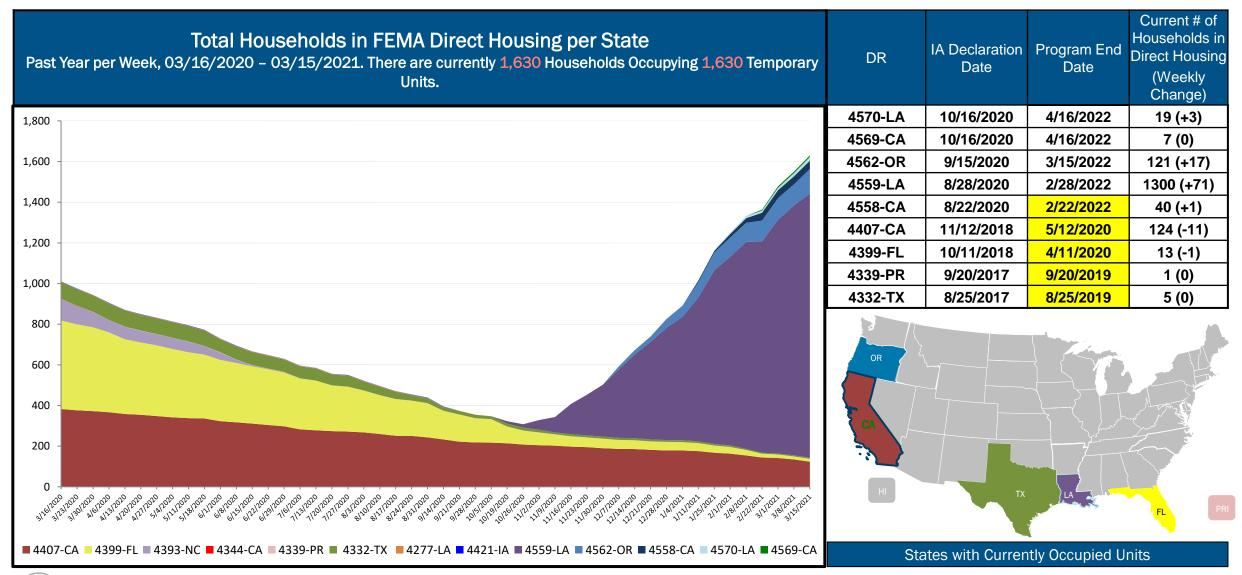
Total Public Assistance Obligated: \$16,036,684,634.00

This weeks PA Highlights

- In 4488-NJ
 - \$108 Million obligated for Category B Protective Measures
- In 4512-VA
 - \$51 Million obligated for Category B Protective Measures
- In 4498-C0
 - \$47 Million obligated for Category B Protective Measures



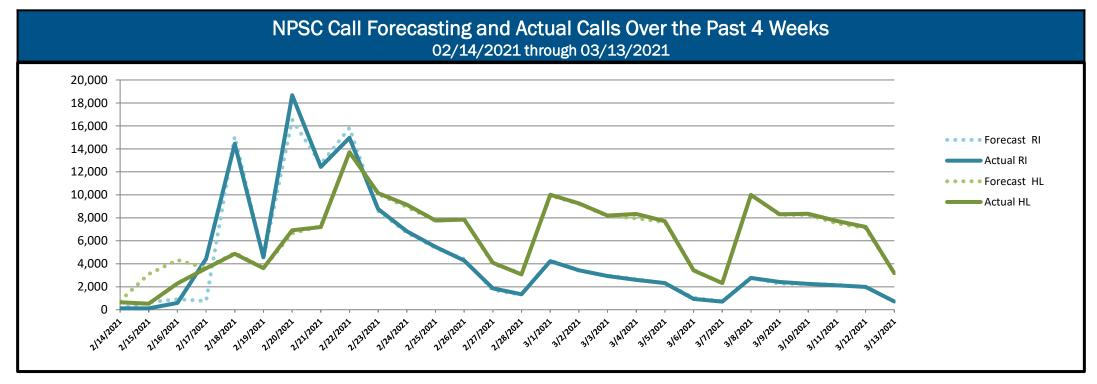
Direct Housing





NPSC Call Activity

NPSC Call Activity in the Past Week 03/07/2021 through 03/13/2021						
Call Type Projected Calls Actual Ca						
Registration Intake:	12,929	12,993				
Helpline:	46,580	47,084				
Combined: 59,509 60,077						

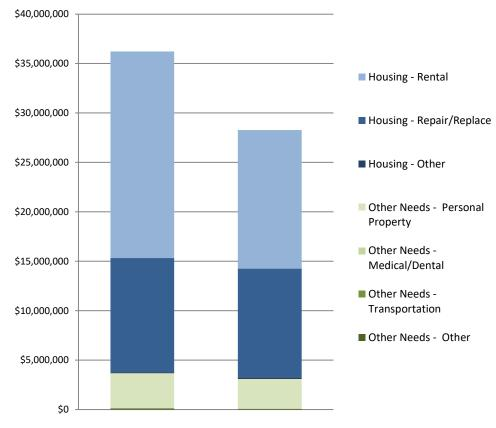




Individual Assistance Activity

	Individuals and Hous				5/21	
		In Pas	st 7 Days	Cumulative		
		Applicants Approved	Amount Approved	Applicants Approved	Amount Approved	
	4577-LA Declared	d 01-12-2021	End Of Reg Peri	od 03-15-2021		
	Housing Assistance	309	\$879,353.02	2,315	\$7,427,226.56	
Open	Other Needs Assistance	209	\$276,791.28	1,422	\$1,546,418.86	
Registration	Total IHP	\$1,15	6,144.30	\$8,973,645.42		
Period	Average IHP			\$3,	090	
renou				HA	ONA	
	Total Max Grants			1	0	
	4586-TX Declared	d 02-19-2021	End Of Reg Peri	od 04-20-2021		
	Housing Assistance	6,454	\$19,296,560.25	25,723	\$78,187,306.72	
Open	Other Needs Assistance	1,644	\$1,828,222.76	7,324	\$7,395,256.82	
Registration	Total IHP	\$21,12	24,783.01	\$85,582	2,563.54	
Period	Average IHP			\$3,107		
renou				HA	ONA	
	Total Max Grants			0	0	
	4587-OK Declare	d 02-24-2021	End Of Reg Peri	iod 04-26-2021		
	Housing Assistance	107	\$245,189.48	230	\$521,651.86	
Open	Other Needs Assistance	33	\$16,203.25	92	\$49,471.73	
Registration	Total IHP	\$261	,392.73	\$571,123.59		
Period	Average IHP			\$2,240		
1 enou				HA	ONA	
	Total Max Grants			0	0	
		d 03-09-2021	End Of Reg Peri	od 05-10-2021		
	Housing Assistance	103	\$253,433.27	103	\$253,433.27	
Open	Other Needs Assistance	71	\$65,263.58	71	\$65,263.58	
Registration	Total IHP	\$318	3,696.85	\$318,696.85		
Period	Average IHP			\$2,	244	
7 67704				HA	ONA	
	Total Max Grants			0	0	
	18 Declarations IHP Programmatica					
Other IHP Active	Housing Assistance	1,219	\$4,503,834.63			
	Other Needs Assistance	563	\$909,776.73			
	Total IHP	\$5,41	3,611.36			
	Total IHP Approved in Past Week	\$28,27	74,628.25			

IHP Approved per Category in the Past 2 Weeks - 03/01/2021 through 03/15/2021







Helping people before, during, and after disasters.